

How to Register as a Player

Summer 2023

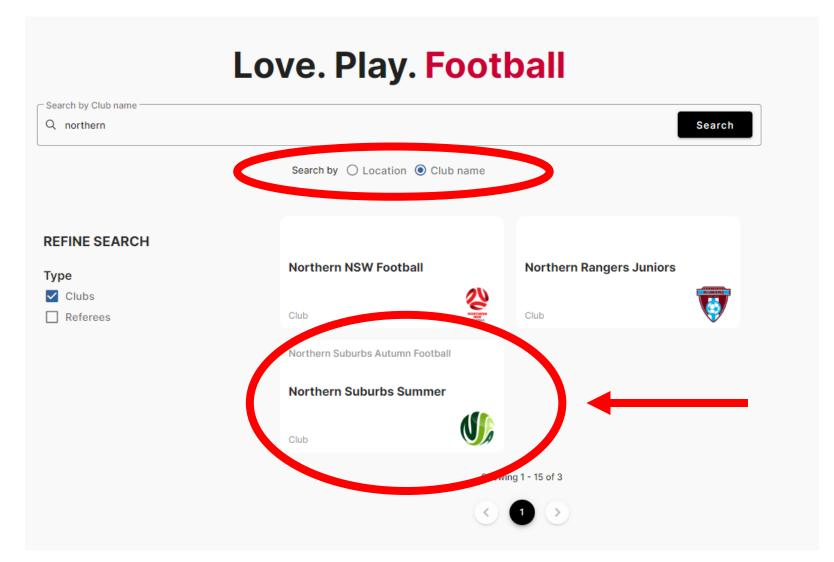


Head to the below link;

https://registration.dribl.com/club/377

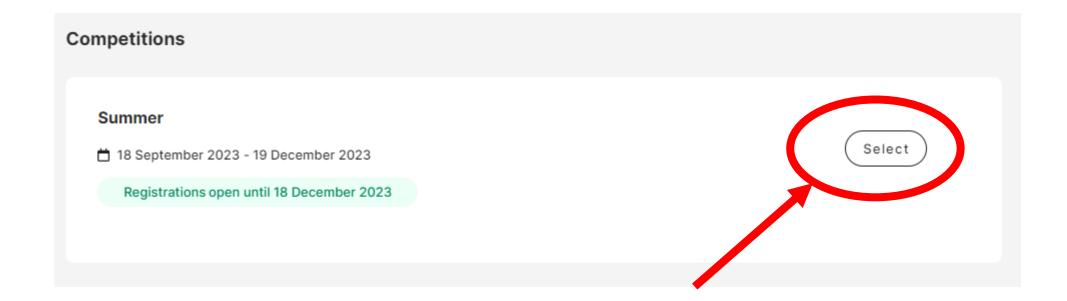


Step 1: Select the 'Northern Suburbs Summer Store'



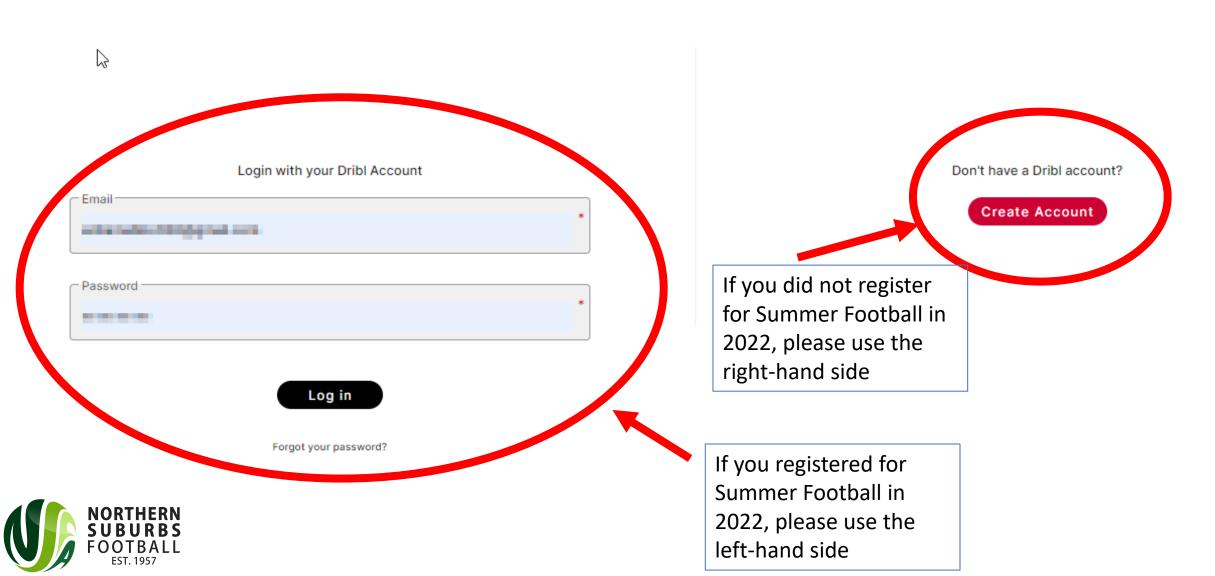


Step 2: Press on the 'Summer' Competition

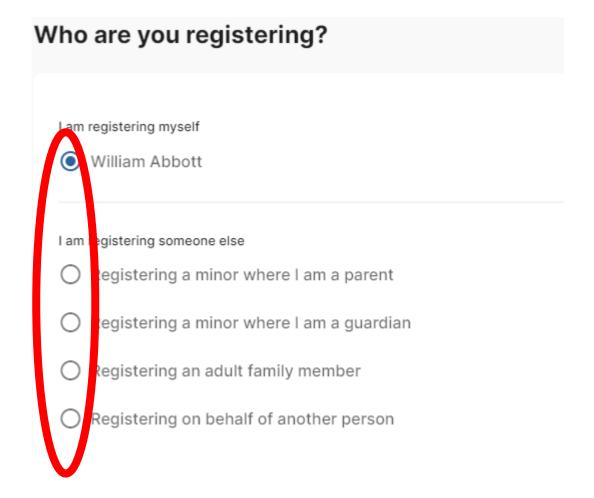




Step 3: Sign In or Sign Up

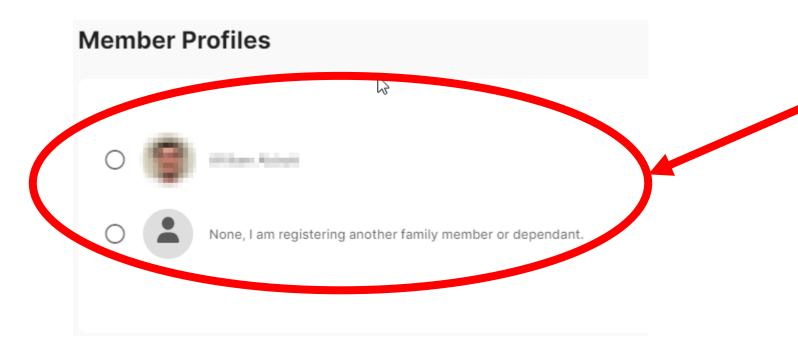


Step 4: Click on the applicable tickbox



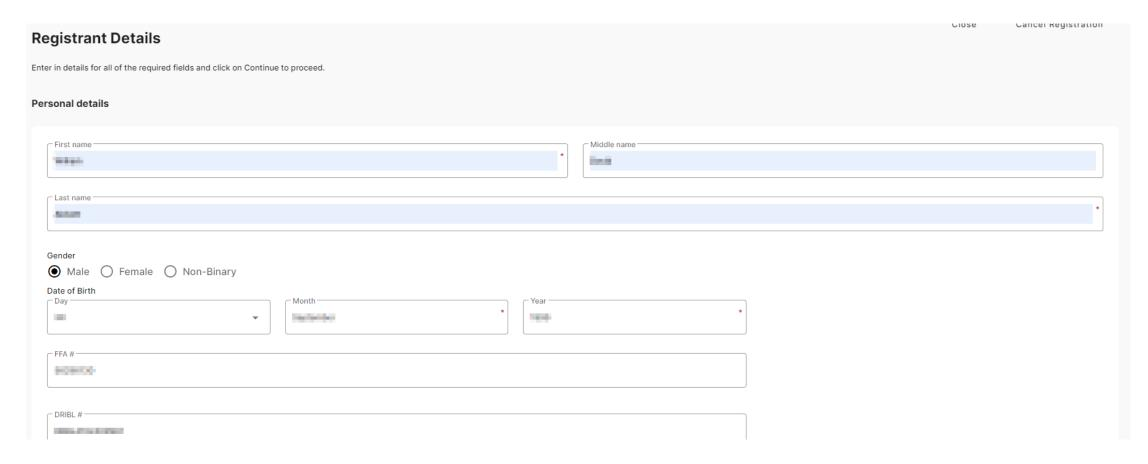


Step 5: Select the relevant Member Profile





Step 6: Enter all relevant details on the Registrant Details page





Step 7: Enter all Emergency Contact details

emergency Contacts		
First name	Middle name	
Last name —		*
Email address **	Country Code *	*
Relationship		



Step 8: Upload a photo of the player



Step 9: Select your Product

- If you are a player, select on 'Player [ALL VENUES]'
- If you are an additional coach/manager for the team, select 'ADDITIONAL Coach/Manager [ALL VENUES]'





Step 10: Enter your team code



If you have received a Team Code, select 'Yes', enter the team code in full and then press 'Confirm' If you do not have a Team Code, select 'No' and then 'Confirm'



Step 11: Enter any additional information

Iditional Information	
Preferred Team/Team Mates	
Preferred Team/Team Mates	
Do you have any preferred team or teammates?	
	_/\d
Current Season Local Age Group	
What is your current season local age group?	
	_4
Current Season Local Division	
What is your current season local division?	
	_

Step 12: Agree to the Terms and Conditions and proceed

 Players will be given a team code (which the manager will receive upon registering the team)

Add another registration?

Your registration has been successfully added to you cart.

Would you like to add another registration?

Yes, add new registration

No, continue to checkout



Step 13: Checkout

No payment is required for Player registrations



Step 14: All done!

• If you have any further questions, please contact 6aside@nsfa.asn.au or 9449 4933.

